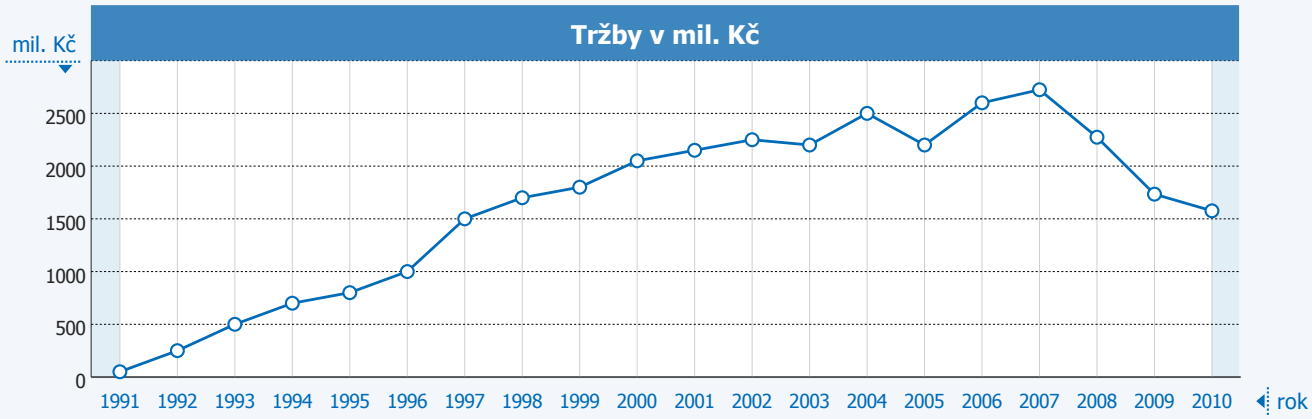
Tržby v mil. Kč
mil. Kč
2500
2000
1500
1000
500
0
1991 1992 1993 1994 1995 1996 1997 1998 1999 2000 2001 2002 2003 2004 2005 2006 2007 2008 2009 2010
rok

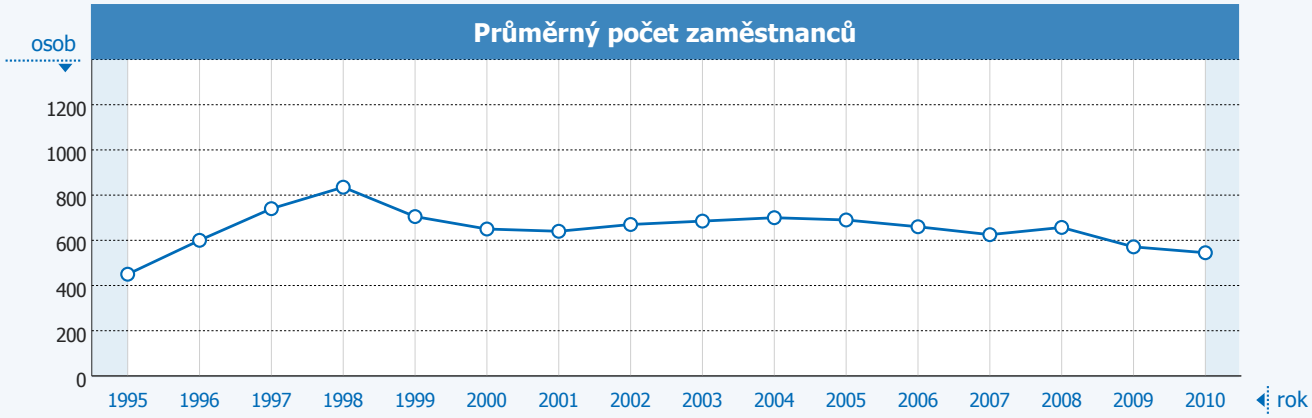
Průměrný počet zaměstnanců
osob
1200
1000
800
600
400
200
0
1995 1996 1997 1998 1999 2000 2001 2002 2003 2004 2005 2006 2007 2008 2009 2010
rok

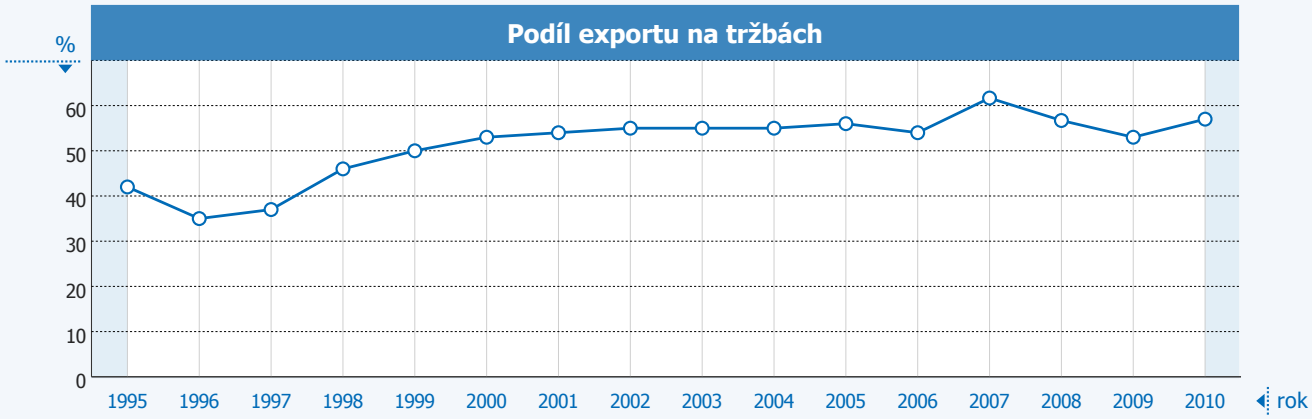
Podíl exportu na tržbách
%
60
50
40
30
20
10
0
1995 1996 1997 1998 1999 2000 2001 2002 2003 2004 2005 2006 2007 2008 2009 2010
rok

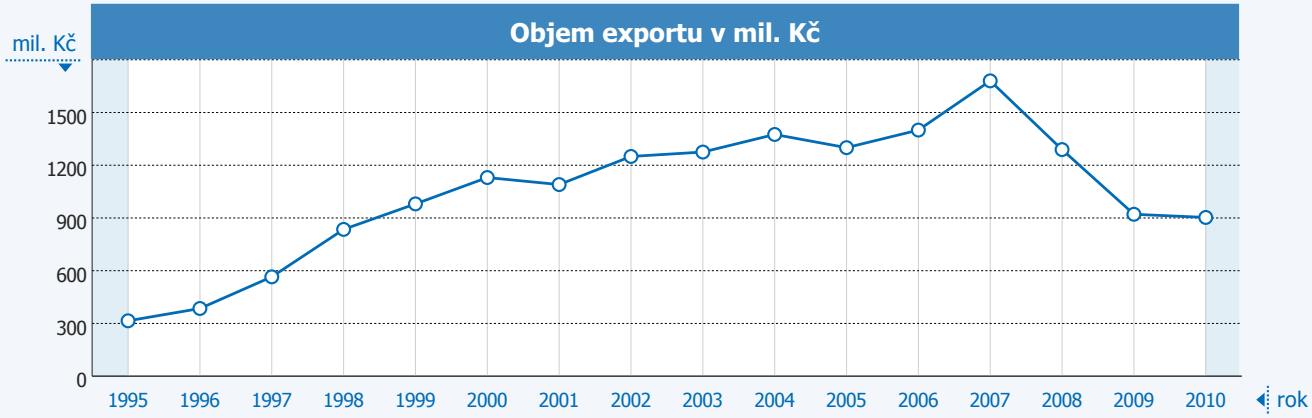
Objem exportu v mil. Kč
mil. Kč
1500
1200
900
600
300
0
1995 1996 1997 1998 1999 2000 2001 2002 2003 2004 2005 2006 2007 2008 2009 2010
rok